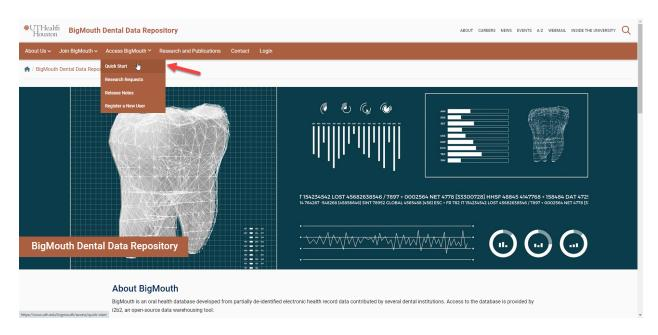
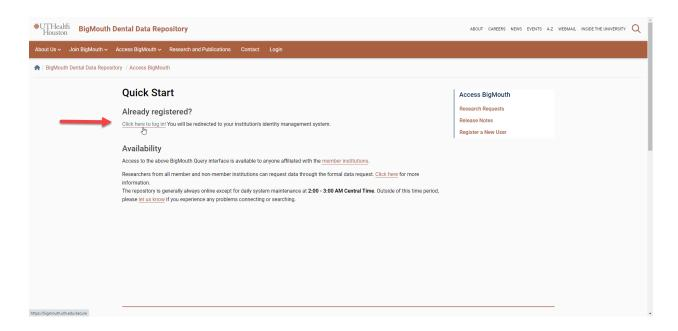
Registration: New Users

Step 1: Open the URL https://bigmouth.uth.edu/secure in a web browser and click on "Access BigMouth >> Quick start"



Step 2: Click on "Click here to log in"



<u>Step 3:</u> For InCommons Federation Members –Enter your organization's name in the "Organization name" section, and click 'Continue' button. You will now be redirected to the Single Sign-On Login page. Please use your organization's username and password to log in.



Select your institution

This service requires you to authenticate with your home institution. Make a selection below and click continue.

Please don't bookmark this page

Use a suggested selection:







The State University of New York ... University of Michigan University of Pittsburgh

Or enter your organization's name

The State University of New York at Buffalo

Continue

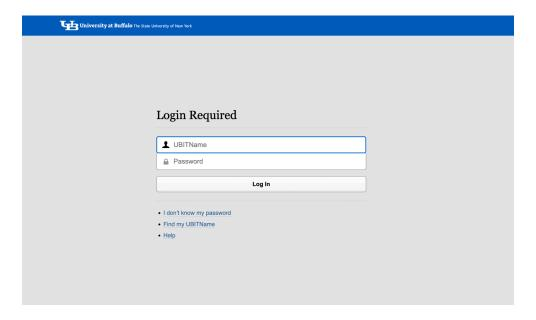
Allow me to pick from a list

Always follows this selection

- Never
- One day
- O 3 months
- O 9 months

Need assistance? Email help@utsystem.edu with a description of the problem.

Step 4: Enter your school login credentials



<u>Step 5:</u> After logging in, first time users will need to request access to BigMouth. User can request access by filling in the form shown below and then clicking on the "Click to Request Access" button.



Users can now logout by closing the browser.

Your request for access to COHRI has been received.
You will be notified when the administrator approves the request.
Please close your browser to logoff.